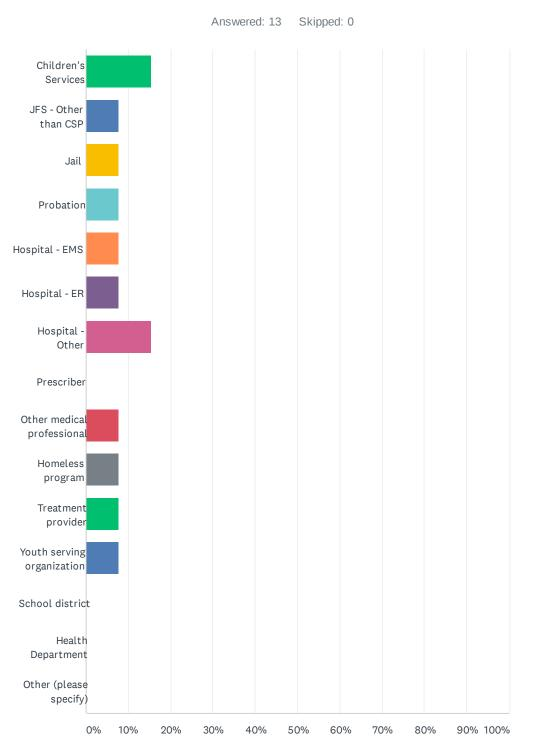
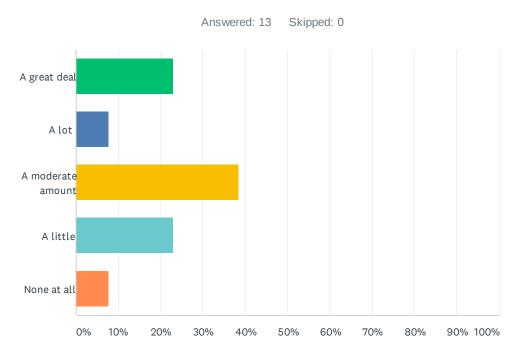
Q1 Agency

Answered: 13 Skipped: 0

Q2 How would you classify your agency's role in the community? Select all that you represent.



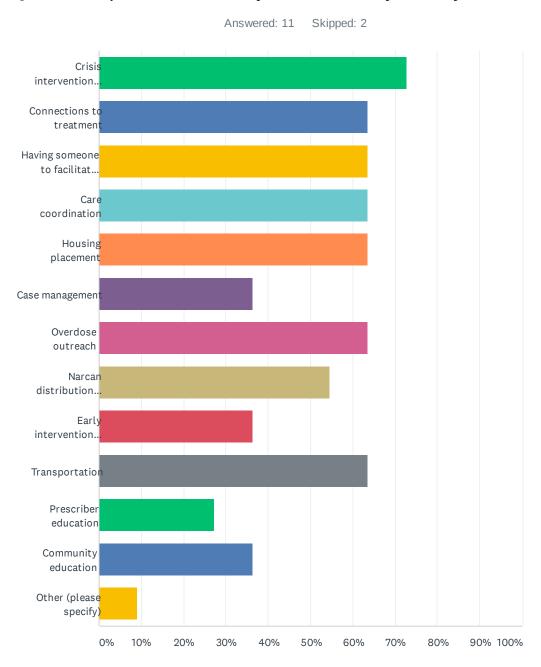
ANSWER CHOICES	RESPONSES			
Children's Services	15.38%	2		
JFS - Other than CSP	7.69%	1		
Jail	7.69%			
Probation	7.69%	1		
Hospital - EMS	7.69%	1		
Hospital - ER	7.69%	1		
Hospital - Other	15.38%	2		
Prescriber	0.00%	0		
Other medical professional	7.69%	1		
Homeless program	7.69%	1		
Treatment provider	7.69%	1		
Youth serving organization	7.69%	1		
School district	0.00%	0		
Health Department	0.00%	0		
Other (please specify)	0.00%	0		
Total Respondents: 13				



Q3 Have you used the Pathways to Recovery program?

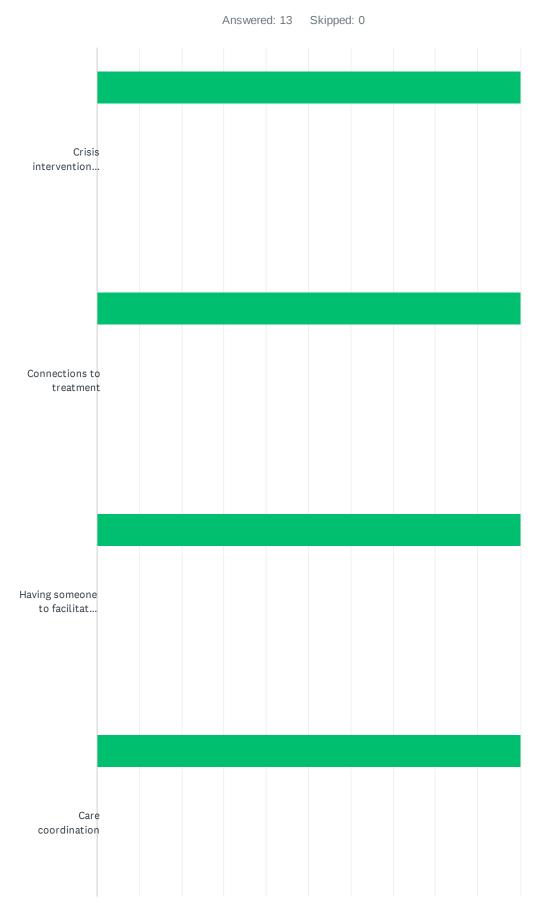
ANSWER CHOICES	RESPONSES	
A great deal	23.08%	3
A lot	7.69%	1
A moderate amount	38.46%	5
A little	23.08%	3
None at all	7.69%	1
TOTAL		13

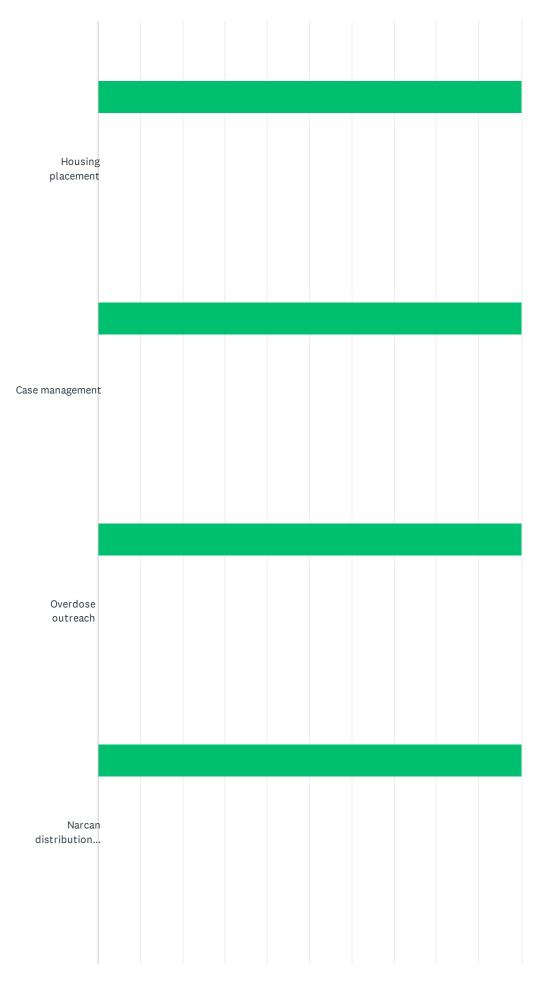
Q4 Which parts of Pathways to Recovery have you utilized?

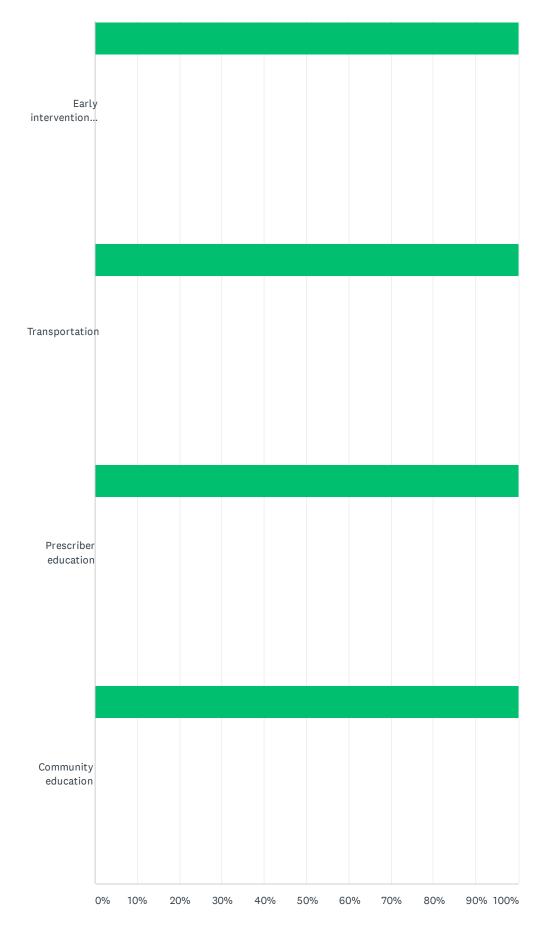


ANSWER CHOICES	RESPONSES	
Crisis intervention/Outreach	72.73%	8
Connections to treatment	63.64%	7
Having someone to facilitate transitions across settings	63.64%	7
Care coordination	63.64%	7
Housing placement	63.64%	7
Case management	36.36%	4
Overdose outreach	63.64%	7
Narcan distribution and education	54.55%	6
Early intervention of opioid misuse	36.36%	4
Transportation	63.64%	7
Prescriber education	27.27%	3
Community education	36.36%	4
Other (please specify)	9.09%	1
Total Respondents: 11		

Q5 How important is it for the following services to be continued?







1 Vary important, our community ratios on this heavily!

- I very important, our community relies on this neavily:
- 2 Pretty important, our community relies on this from time to time.
- 🧧 3 Neutral; Unsure 🛛 🗧 4 This service is duplicated and not very important.

5 - This service is not needed or needs improvement

	1 - VERY IMPORTANT, OUR COMMUNITY RELIES ON THIS HEAVILY!	2 - PRETTY IMPORTANT, OUR COMMUNITY RELIES ON THIS FROM TIME TO TIME.	3 - NEUTRAL; UNSURE	4 - THIS SERVICE IS DUPLICATED AND NOT VERY IMPORTANT.	5 - THIS SERVICE IS NOT NEEDED OR NEEDS IMPROVEMENT	TOTAL	WEIGHTED AVERAGE
Crisis intervention/Outreach	100.00% 13	0.00% 0	0.00% 0	0.00% 0	0.00% 0	13	1.00
Connections to treatment	100.00% 13	0.00% 0	0.00% 0	0.00% 0	0.00% 0	13	1.00
Having someone to facilitate transitions across settings	100.00% 13	0.00% 0	0.00% 0	0.00% 0	0.00% 0	13	1.00
Care coordination	100.00% 13	0.00% 0	0.00% 0	0.00% 0	0.00% 0	13	1.00
Housing placement	100.00% 13	0.00%	0.00% 0	0.00% 0	0.00% 0	13	1.00
Case management	100.00% 13	0.00%	0.00% 0	0.00%	0.00% 0	13	1.00
Overdose outreach	100.00% 13	0.00%	0.00%	0.00%	0.00% 0	13	1.00
Narcan distribution and education	100.00% 13	0.00% 0	0.00%	0.00% 0	0.00% 0	13	1.00
Early intervention of opioid misuse	100.00% 13	0.00%	0.00% 0	0.00%	0.00%	13	1.00
Transportation	100.00% 13	0.00%	0.00% 0	0.00%	0.00% 0	13	1.00
Prescriber education	100.00% 13	0.00%	0.00%	0.00%	0.00% 0	13	1.00
Community education	100.00% 13	0.00%	0.00%	0.00% 0	0.00% 0	13	1.00

Q6 Please leave any comments about the need or lack of need for the Pathways to Recovery program

Answered: 0 Skipped: 13